



Product brief

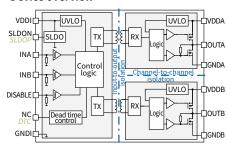
EiceDRIVER™ 2EDF7275K and 2EDF7235K

Fast, robust, dual-channel, functional isolated MOSFET gate drivers with accurate and stable timing

Overview

The EiceDRIVER™ 2EDF72x5K is a functional isolated gate driver designed for high-performance DC-DC medium-voltage, half- and full-bridge topologies. The 4 A/8 A source/sink currents, combined with a low 37 ns propagation delay and the highly accurate timing over both temperature and production, are the perfect fit for high-frequency PWM control with tightest possible dead time windows, delivering highest conversion efficiency. The very low impedance of the gate driver output stages keeps the driver package and PCB cooler, which is a key benefit in high density power brick converters. The device's 4 V UVLO and dead time control ensure that OptiMOS™ half-bridge MOSFETs always run within their safe operating area. A CMTI of 150 V/ns guarantees high robustness even for fast switching transients (di/dt) in the power loop. The EiceDRIVER™ 2EDF7235K includes programmable DTC (dead time control) and an inverted SLDOP mode. All devices can operate in low cost bootstrapped high side supply and come in a cost competitive, small form factor LGA13 5 mm x 5 mm package.

Device overview



EiceDRIVER™ 2EDF7275K, 2EDF7235K block diagram

Product key features

Fast switching with accurate timing

- $\,{}^{_{\! 2}}$ Available with 4 A/8 A and 1 A/2 A source/sink currents
- Propagation delay typ. 37 ns with 3 ns channel-to-channel mismatch
- Max. delay variation ~14 ns

Optimized for area and system BOM

- › Isolation and driver in one package
- › Low power dissipation due to low on-resistance
- Output stages with 5A reverse current capability

Robust design against switching noise

- Floating drivers are able to handle large inductive voltage over- and undershoots
- Very high common mode transient immunity CMTI >150 V/ns
- Undervoltage lockout function for switch protection

Output- to-output channel isolation

Functional level galvanic isolation

Input-to-output channel isolation

> Functional galvanic isolation

Product benefit

Efficiency gain and lower losses

- Lower switching losses in half-bridges due to fast and accurate switching
- Perfectly suited for new digital, fast, high resolution PWM control
- Tight control of dead times within and across power stages for best efficiency

Improved thermal behavior at smaller form factor

- LGA package with 5 mm x 5 mm versus two packages of high-speed data couplers and discrete drivers
- > Eliminates two costly protection diodes

Protection and safe operation

- Ideal for use in high power designs with fast switching transients
- > Shoot-through protection
- Reliable PWM signal communication even in noisy environments

Flexible configurations

HS+LS, HS+HS, LS+LS

Regulatory safety

 Functional isolation for primary or secondary side control.

System benefits

Enabling higher system efficiency and higher power density designs

Improving cost position, integration and mass manufacturability

Extending end-product lifetime by improving safe operation of power switches and reliable PWM communication and PWM signal chain in abnormal conditions

- > Stackable isolated DC-DC power stages
- Lower EMI by ground and signal isolation, and driver proximity to MOSFETs

Meeting all isolation requirements of standard DC-DC equipment









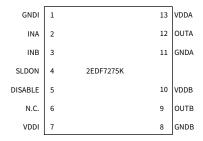


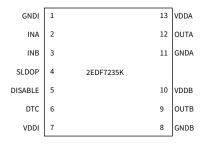


EiceDRIVER™ 2EDF7275K and 2EDF7235K

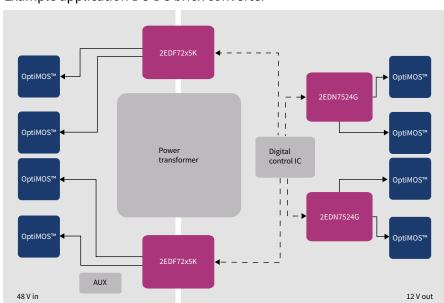
Fast, robust, dual-channel, functional isolated MOSFET gate drivers with accurate and stable timing

Pin configuration





Example application DC-DC brick converter



New high-resolution digital controllers are able to simultaneously provide isolated PWM signals to the primary and secondary side gate drivers, e.g. the 2EDN7545G dual-channel non-isolated driver. To control the primary-side switches over the isolation barrier, the isolated 2EDF72x5K gate drivers are the perfect choice. If, however, reinforced isolation is required, the EiceDRIVER™ 2EDi family member 2EDS827x5H can be used with the same high performance features and timing accuracy as the 2EDF-drivers. The unique combination of the 2EDi cross-family shared key features, regardless of isolation class, provides new power partitioning options and enables the system designer to work across any isolation barriers/power stages with consistent stable timing, best-in-class gate driver performance and reduced system bill of materials.

Product portfolio

Part number	Orderable part number (OPN)	Package	PWM Input type	Driver source/ Sink current	Gate driver UVLO	Input to output isolation				Dead-time
						Isolation class	Rating	Surge testing	Safety certification	control
2EDF7275K	2EDF7275KXUMA1	LGA13	Dual Mode	4.4./0.4	0.1/	F	V 151V			no
2EDF7235K	7235K 2EDF7235KXUMA1 5x5 mm	(Input A, Input B)	4 A/8 A	8 V	Functional	$V_{lso} = 1.5 \text{ kV}_{DC}$	n.a.	n.a.	yes	

For further device information and application notes visit the 2EDi EiceDRIVER™ family under www.Infineon.com/2EDi

Published by Infineon Technologies Austria AG 9500 Villach, Austria

© 2018 Infineon Technologies AG. All Rights Reserved.

Please note

THIS DOCUMENT IS FOR INFORMATION PURPOSES ONLY AND ANY INFORMATION GIVEN HEREIN SHALL IN NO EVENT BE REGARDED AS A WARRANTY, GUARANTEE OR DESCRIPTION OF ANY FUNCTIONALITY, CONDITIONS AND/OR QUALITY OF OUR PRODUCTS OR ANY SUITABILITY FOR A PARTICULAR PURPOSE. WITH REGARD TO THE TECHNICAL SPECIFICATIONS OF OUR PRODUCTS, WE KINDLY ASK YOU TO REFER TO THE RELEVANT PRODUCT DATA SHEETS PROVIDED BY US. OUR CUSTOMERS AND THEIR TECHNICAL DEPARTMENTS ARE REQUIRED TO EVALUATE THE SUITABILITY OF OUR PRODUCTS FOR THE INTENDED APPLICATION.

WE RESERVE THE RIGHT TO CHANGE THIS DOCUMENT AND/OR THE INFORMATION GIVEN HEREIN AT ANY TIME.

Additional information

For further information on technologies, our products, the application of our products, delivery terms and conditions and/or prices, please contact your nearest Infineon Technologies office (www.infineon.com).

Warnings

Due to technical requirements, our products may contain dangerous substances. For information on the types in question, please contact your nearest Infineon Technologies office.

Except as otherwise explicitly approved by us in a written document signed by authorized representatives of Infineon Technologies, our products may not be used in any life-endangering applications, including but not limited to medical, nuclear, military, life-critical or any other applications where a failure of the product or any consequences of the use thereof can result in personal injury.